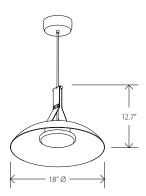


CENO®








Volo 18 pendant











Dimensions: 18" dia, 12.7" Product weight: 4 lb Light source: integrated LED Light output: 1885 Lumens (source) Output based on white shade interior Alternate finishes will reduce lumen output Light color: 2700 K, 3000 K, 3500 K, or 4000 K





MATERIAL AND FINISH OPTIONS

Volo 18 pendant part # 06-360-**Finish Options** noir blanc В c cava D deux Lamping 2700 K LED 27 3000 K LED 30 3500 K LED 35 4000 K LED **Driver Option** AC Input Voltage Range: 120-277 V 120 V input: TRIAC, ELV & 0-10 V dimmable P1 240 & 277 V input: only 0-10 V dimmable

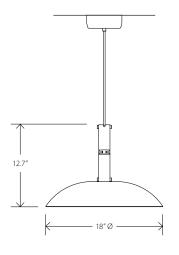
The handcrafted Volo 18 pendant is a celebration of natural materials. The solid hardwood, brass finish, leather, and aluminum showcase the purposeful design that went into each detail. The indirect LED light source emits light of beautiful quality.

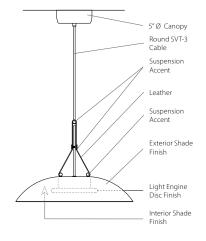


Volo 18 pendant

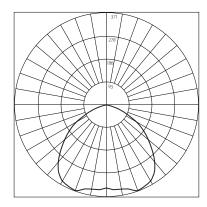
SPECIFICATION SHEET







PHOTOMETRIC POLAR GRAPH



Maximum Candela = 371 Located at Horizontal Angle = 80, Vertical Angle = 20

TECHNICAL SPECIFICATIONS

Light source: integrated LED Light output: 1885 Lumens (source) Output based on white shade interior Alternate finishes will reduce lumen output Light color: 2700 K, 3000 K, 3500 K, or 4000 K

Color accuracy: 90+ CRI Input Voltage: 120-277 V AC Power usage: 18 W

Driver location: can be housed inside canopy Driver dimensions: 3.38" x 1.63" x 1.08"

Dimmable (see driver option) Round canopy with SVT-3 Cable Canopy dimensions*: 5.4" Ø, 2"

* Low profile canopy is available upon request and requires driver to be housed in j-box or remotely

Field adjustable drop length: 0'6" min - 8'0" max

White canopy and cord for fixtures with white shade exterior

Black canopy and cord for all other finishes Suitable for a sloped ceiling up to 45 degrees

Specifications subject to change



Standard combinations on the previous page are stocked. Fixture specified by using the SKU builder below are subject to increased lead times and minimum order quantities.

MATERIAL AND FINISH OPTIONS

Volo 18 pendant part # 06-360-**Exterior Shade Finish** textured black powder coat (CM-049) textured white powder coat (CM-060) w brushed brass (CM-120) R distressed brass (CM-117) D Interior Shade Finish textured white powder coat (CM-060) w brushed brass (CM-120) R distressed brass (CM-117) D Suspension Accent Finish textured black powder coat (CM-049) R textured white powder coat (CM-060) W brushed brass (CM-120) R Leather Finish brown leather (CM-098) R black leather (CM-127) В tan leather (CM-128) Т Light Engine Disc Finish walnut (CM-001) W dark stained walnut (CM-002) D white washed oak (CM-095) 0

27

30

35

40

Р1

FINISHES

Lamping 2700 K LED

3000 K LED

3500 K LFD

4000 K LED

Driver Option



AC Input Voltage Range: 120-277 V 120 V input: TRIAC, ELV & 0-10 V dimmable

240 & 277 V input: only 0-10 V dimmable

textured black powder coat (CM-049)



textured white powder coat (CM-060)



brushed brass (CM-120)



distressed brass (CM-117)





brown leather (CM-098)



black leather (CM-127)



walnut (CM-001)



dark stained walnut (CM-002)



white washed oak (CM-095)