

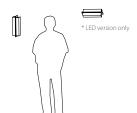




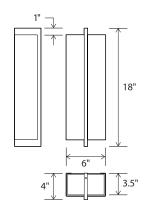


The Via has an understated geometry with sophisticated detailing and proportion. The substantial glowing volume of the Via is punctuated by a thin plane of rich American walnut striking a balance and harmony.

Nick Sheridan, Designer



Via sconce



Dimensions: 18" x 6" x 4" Materials: solid wood, polymer Product weight: 2 lb Integrated LED Specifications Light output: 500 Lumens (source) Light color*: 2700 K or 3500 K Color accuracy: 90+ CRI Power usage: 7 W Dimmable (see driver below) Input voltage: 24 V DC (driver included) Driver location: must be housed in J-box Driver dimensions: 3" x 1.5" x 1" Mounting: ceiling or wall

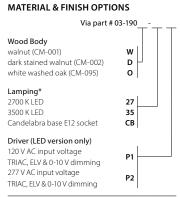
Candelabra Base Specifications

Lamping: 2x candelabra E12 base sockets, 10 W max each (bulbs not included) Select bulbs can achieve over 500 lumens each Input voltage: 120 V AC max Mounting: wall only









Includes: frosted polymer (CM-051)

Inquire about other input voltages.

*Available in 3000K, 4000K and other color temperatures upon reques.

Emergency backup option available upon request.



walnut (CM-001)



dark stained walnut (CM-002)



white washed oak (CM-095)