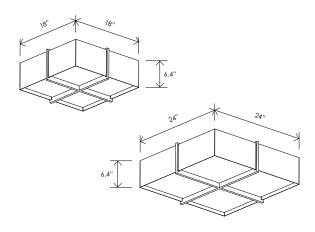




Veram flush mount







Dimensions: Veram 18: 18" x 18" x 6.4" Veram 24: 24" x 24" x 6.4" Materials: solid wood, metal, polymer Product weight: Veram 18: 5 lb Veram 24: 6 lb Integrated LED Specifications
Light output: 1690 Lumens (source)
Light color: 2700 K, 3000 K, 3500 K,
or 4000 K
Color accuracy: 90+ CRI
Power usage: 19.5 W
Dimmable (see driver below)
Wood grain will vary
Specifications subject to change

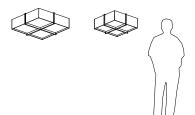


MATERIAL & FINISH OPTIONS

Veram flush mount part # 08-130-Size 18" 0 18 24" 0 24 Wood Body walnut (CM-001) W dark stained walnut (CM-002) D 0 white washed oak (CM-095) Shade Material matte black (CM-085) w/matte white interior В brushed aluminum (CM-012) Α G R brushed rose gold (CM-046) brushed brass (CM-047) D distressed brass (CM-096) gloss white (CM-054) w Lamping 2700 K LED 3000 K LED 27 30 3500 K LED 35 4000 K LED 40 AC Input Voltage Range: 120-277 V 120 V input: TRIAC, ELV & 0-10 V dimmable 240 & 277 V input: only 0-10 V dimmable

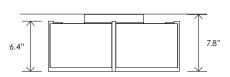
Includes: frosted polymer (CM-024) Emergency backup option available upon request Also available in a pendant version

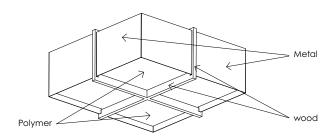
Veram's design is equal parts beautiful and minimalist. The flush mount and pendant complement one another. Few designs in Cerno's line are as adaptable to different environments as the Veram. Cerno's signature wood and metal material palette compose a robust and dynamic fixture.



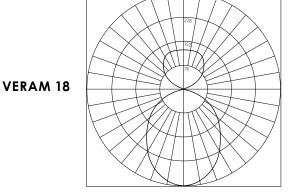
SPECIFICATION SHEET



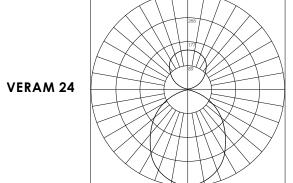




PHOTOMETRIC POLAR GRAPH



Maximum Candela = 303.71, Located at Horizontal Angle = 10, Vertical Angle = 5
Output specifications shown for 2700K CCT and matte black exterior with matte
white interior finish for vertical plane through 0-180 degree horizontal angles.
Other CCTs and material finishes may cause output specifications to vary.



Maximum Candela = 354.33.71, Located at Horizontal Angle = 10, Vertical Angle = 5
Output specifications shown for 2700K CCT and matte black exterior with matte
white interior finish for vertical plane through 0-180 degree horizontal angles.
Other CCTs and material finishes may cause output specifications to vary.

FINISHES



walnut (CM-001)



brushed rose gold (CM-046)



dark stained walnut (CM-002)



brushed brass (CM-047)




white washed oak (CM-095)



distressed brass (CM-096)



matte black (CM-085) with matte



gloss white (CM-054)



brushed aluminum (CM-012)

▲ WARNING. California Proposition 65 Warning for California Consumers. This product can expose you to chemicals including wood dust and lead which are known to the State of California to cause cancer or birth defects or other reproductive harm. For more information go to www.P65Warnings.ca.gov