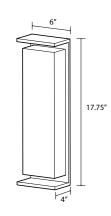
# 











Dimensions: 17.75" x 6" x 4"

Ora sconce

Product weight: 5 lb (wood), 8 lb (metal)

Light source: integrated LED Light output: 1124 Lumens (source) Light color: 2700 K, 3000 K, or 3500 K

Color accuracy: 90+ CRI Power usage: 15.2 W Wood grain will vary

Specifications subject to change







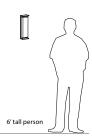




Ora sconce part # 03-290-Body - Wood Construction walnut (CM-001) w dark stained walnut (CM-002) D 0 white washed oak (CM-095) **Body - Metal Construction** textured black (CM-049) В textured white (CM-060) Υ brushed brass (CM-120) R distressed brass (CM-117) Ρ brushed aluminum (CM-119) Α Lamping 2700 K LED 27 3000 K LED 30 3500 K LED 35 Driver 100-305 V AC input voltage TRIAC, ELV & 0-10 V dimming

Includes: frosted polymer (CM-129)

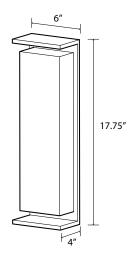
The Ora's sturdy design prioritized sleekness and structural integrity. This sconce is efficient and delivers ample usable light. A minimalist aesthetic makes it adaptable and suitable for different genres of designed environments. By simply selecting a natural hardwood or metal finish, a designer can completely change the feel of a room.

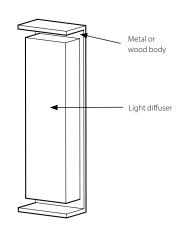


textured black

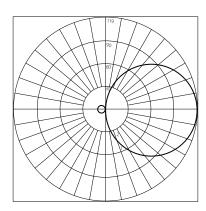
# **SPECIFICATION SHEET**







#### PHOTOMETRIC POLAR GRAPH



Maximum Candela = 119.48 Located at: Horizontal Angle = 0, Vertical Angle = 80

**Output specifications** shown for 2700K CCT and walnut finish for vertical plane through 0-180 degree horizontal angles. Other CCTs and material finishes may cause output specifications to vary.

### **TECHNICAL SPECIFICATIONS**

Light source: integrated LED Light output: 1124 Lumens (source) Light color: 2700 K, 3000 K, or 3500 K

Input voltage: 120-277 V AC Color accuracy: 90+ CRI Power usage: 15.2 W

Dimmablility: TRIAC, ELV, or 0-10 V dimmable Materials: solid wood, solid aluminum, polymer

Wood grain will vary

Specifications subject to change





## **FINISHES**



textured black powder coat



textured white powder coat (CM-060)



brushed brass (CM-120)



distressed brass (CM-117)



brushed aluminum (CM-119)



walnut (CM-001)



dark stained walnut (CM-002)



white washed oak (CM-095)