

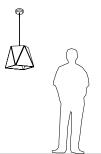




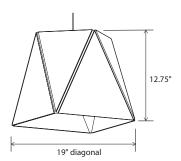


The Calx is an example of modern design where the methods and the materials themselves are integral to its very conception, aligning form and function, which creates a synergy that is evident. The fixture ultimately forms a square aperture but enjoys a beautifully simple faceted structure.

Nick Sheridan, Designer



Calx 19 accent pendant



Dimensions: 13" x 13", 12.75" Materials: wood, metal, polymer Product weight: 7 lb

Integrated LED Specifications

Light output: 1647 Lumens (source), based on 2700K Light color*: 2700 K or 3500 K Color accuracy: 90+ CRI

Power usage: 19 W Dimmable (see driver below)

White (CM-060) extended-profile round canopy with white braided cord and steel cable included

Canopy dimensions: 5"Ø, 2"

Canopy required to house LED driver (3.3" x 1.6" x 1.0") See website for more canopy information 6'-0" drop length, field adjustable

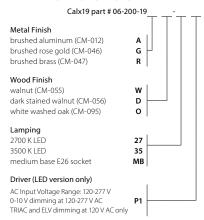
Medium Base Specifications

Lamping: 1x E26 base, type A lamp, 60 W max Bulb not included Input voltage: 250 V AC max White (CM-060) low-profile round canopy with white SPT cord and steel cable included Canopy dimensions: 5"Ø, 0.3" 72" drop length, field adjustable

Suitable for a sloped ceiling Wood grain will vary Specifications subject to change



MATERIAL & FINISH OPTIONS



Includes: frosted polymer diffuser (CM-057) Other sizes and Calx sconce also available.

* Available in 3000K, 4000K and other color temperatures upon request.



Integrated LED - extended-profile round canopy braided cord with steel cable



E26 - low-profile round canopy with white SPT with steel cable



brushed aluminum (CM-012)



brushed brass (CM-047)



brushed rose gold (CM-046)



walnut (CM-055)



dark stained walnut (CM-056)



white washed oak (CM-095)