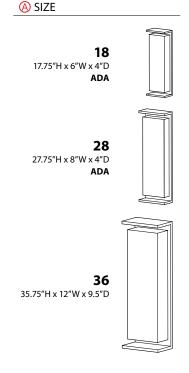




Balboa sconce 18, brass, 3000K.





WOOD

001 Walnut

002 Dark Stained walnut

095 White Washed Oak

METAL

119 Brushed Aluminum

120 Brushed Brass

117 Distressed Brass

POWDER COAT*

049 Textured Black

060 Textured White

029 Oil Rubbed Bronze

Walnut and Oak fixtures are constructed of real solid wood with a natural oil finish.

Metal and powder coated fixtures are constructed of solid aluminum bar stock.



Balboa sconce 18, walnut, 3000K.

C LAMPING CCT

27 2700K LED

30 3000K LED

35 3500K LED

40 4000K LED

CRI 90+

D LIGHT OUTPUT

F Full Output - Wattage

R 50% Reduced Output - Wattage

C Custom Reduction Percentage

Custom Reduction Percentage - to reduce both lumens and wattage.

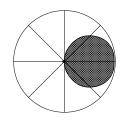
© OPTION CODE

EM Emergency Backup option.

LUMEN OUTPUT / WATTAGE / WEIGHT

SIZE	LUMENS DELIVERED	WATTAGE	WEIGHT (LBS) WOOD VERSION	WEIGHT (LBS) METAL VERSION
18	1290	18	5	8
28	1810	25	10	14
36	2905	40	29	38

PHOTOMETRIC POLAR GRAPH





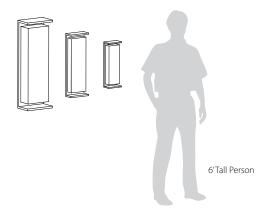




^{*} Custom Powder Coated colors available.



RELATIVE SCALE



DRIVER SPECS

120-277VAC Input 0-10V dimming down to 1% with dim to off

Driver is integrated into the fixture



WOOD



Walnut CM-001



Dark Stained Walnut CM-002



White Washed Oak CM-095

METAL



Brushed Aluminum CM-119



Brushed Brass CM-120



Distressed Brass CM-117

POWDER COAT



Textured Black
CM-049



Textured White CM-060



Oil Rubbed Bronze CM-029